Kentucky Board of Emergency Medical Services

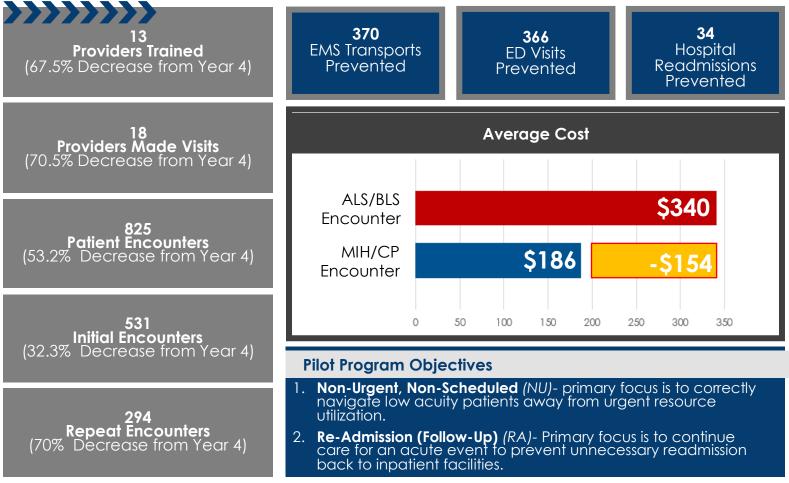


Community Paramedic Pilot Program: Year 5

The participating EMS services include: Boyd County Ambulance Service, Lexington Fire Dept. Ambulance Service, Louisville-Jefferson Co. Metro Gov., Montgomery Co. Ambulance Service, Murray Calloway Co. EMS, Oldham Co. EMS & The Medical Center EMS. This report contains the findings of the MIH/CP Year 5 Pilot Program (June 1, 2020 - May 31, 2021).

Due to COVID-19, pilot agencies altered their MIH/CP programs, reducing the number of providers who made visits. The below table displays the four (4) quarters for the program's year five (5) data and the number of providers that made visits for each agency.

	Q1 6/1/20 - 8/31/20	Q2 9/1/20 - 11/30/20	Q3 12/1/20 - 2/28/21	Q4 3/1/21 - 5/31/21							
Boyd County Ambulance Service - NU&RA	0	0	0	0							
Lexington Fire Dept. Ambulance Service - NU&RA	2	2	2	2							
Louisville-Jefferson Co. Metro Gov NU	0	1	1	1							
Montgomery Co. Ambulance Service - NU&RA	0	0	0	0							
Murray Calloway Co. EMS - RA	0	1	0	0							
Oldham Co. EMS - ra	0	0	0	0							
The Medical Center EMS - RA	0	2	2	2							



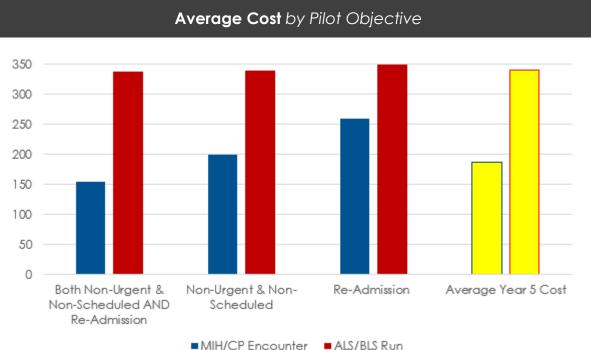
Community Paramedic Pilot: Year 5

Downon For Com

Reason For Service							
	Both Non-Urgent & Non-Scheduled AND Re-Admission (Follow-Up)	Non-Urgent & Non-Scheduled	Re-Admission (Follow-Up)				
Abdominal Pain/Problems	3 (1%)	6 (2.3%)	0				
Air Medical Transport	0	0	0				
Allergic Reaction/Stings	0	0	0				
Animal Bite	0	1 (.4%)	0				
Assault	0	0	0				
Automated Crash Notification	0	0	0				
Back Pain (Non-Traumatic)	6 (2.1%)	2 (.8%)	0				
Breathing Problem	17 (5.9%)	1 (.4%)	0				
Burns/Explosion	0	0	0				
Carbon Monoxide/Hazmat/Inhalation	0	0	0				
Cardiac Arrest/Death	0	77 (30.1%)	0				
Chest Pain (Non-Traumatic)	15 (5.2%)	0	0				
Choking	0	0	0				
Convulsions/Seizure	0	2 (.8%)	0				
Diabetic Problem	8 (2.8%)	0	0				
Drowning/Diving/SCUBA	0	0	0				
Electrocution	0	0	0				
Eye Problem/Injury	0	0	0				
Falls	15 (5.2%)	81 (31.6%)	0				
Fire	0	0	0				
Headache	0	0	0				
Healthcare Professional/Admission	0	0	17 (34.6%)				
Heart Problems/AICD	0	0	32 (65.3%)				
Heat/Cold Exposure	0	0	0				
Hemorrhage/Laceration	0	1 (.4%)	0				
Industrial Accident/Inaccessible Incident	0	0	0				
Medical Alarm	0	12 (4.7%)	0				
No Other Appropriate Choice	5 (1.7%)	1 (.4%)	0				
Overdose/Poisoning	154 (53.5%)	0	0				
Pandemic	0	0	0				
Pregnancy/Childbirth	0	0	0				
Psychiatric Problem/Abnormal Behavior	11 (3.8%)	0	0				
Sick Person	20 (6.9%)	56 (21.9%)	0				
Stab/Gunshot Wound/Penetrating	0	0	0				
Standby	0	0	0				
Stroke/CVA	0	1 (.4%)	0				
Traffic/Transportation Incident	3 (1%)	2 (.8%)	0				
Transfer/Interfacility/Palliative Care	0	0	0				
Traumatic Injury	6 (2.1%)	12 (4.7%)	0				
Unconscious/Fainting/Near-Fainting	3 (1%)	0	0				
Unknown Problem/Person Down	0	1 (.4%)	0				
Well Person Check	22 (7.6%)	0	0				
Total	288	256	49				

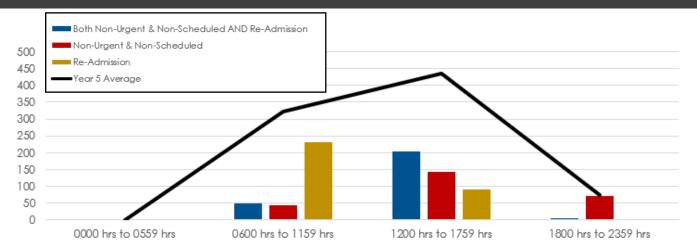
Kentucky Board of Emergency Medical Services

Community Paramedic Pilot: Year 5



MIH/CP Encounter

Average Year 5 Cost \$186.99 \$340.6						
Re-Admission	\$258.68	\$349.5				
Non-Urgent & Non-Scheduled	\$200	\$340				
Both Non-Urgent & Non-Scheduled AND Re-Admission	\$155.24	\$337.49				
	MIH/CP Encounter	ALS/BLS Encounter				



Patient Encounter Times by Pilot Objective