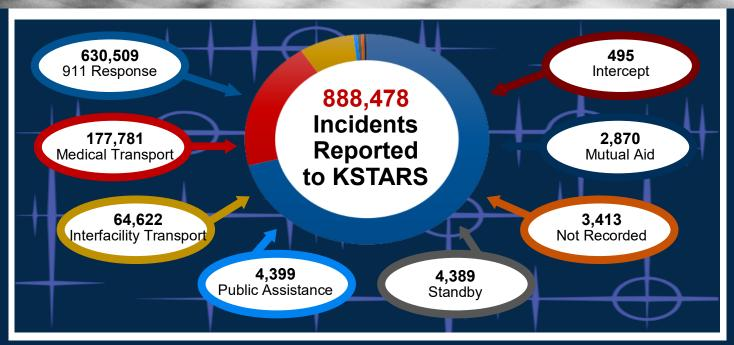
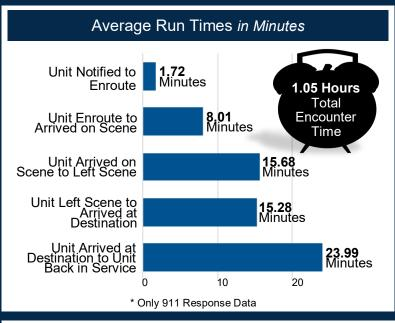
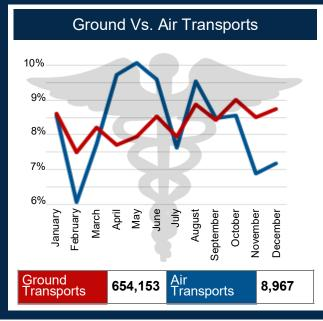
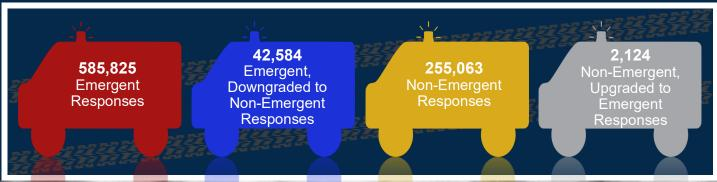
Kentucky Board of Emergency Medical Services 2018 Incidents Reported to KSTARS









Kentucky Board of Emergency Medical Services MIH/CP Year 3 Data Report



67
Providers made Visits

3,644
Patient Encounters

1,771 Initial

1,706 Repeat

Top Reasons for Service		
Abdominal Pain/Problems	54	
Breathing Problem	108	
Cardiac Arrest/Death	134	
Diabetic Problem	38	
Falls	414	
Healthcare Professional/ Admission	45	
Heart Problems/AICD	74	
Medical Alarm	122	
No Other Appropriate Choice	106	
Overdose	40	
Psychiatric Problem/ Abnormal Behavior/ Suicide Attempt	58	
Sick Person	376	
Traumatic Injury	67	
Unknown Problem/ Person Down	53	
Well Person Check	46	



Average Cost by Pilot Primary Objectives		
Pilot Program Primary Objective	MIH/CP Encounter	ALS/BLS Encounter
Re-Admission (Follow-Up) - Primary focus is to continue care for an acute event to prevent unnecessary readmission back to inpatient facilities.	\$150.50	\$335.56
Non-Urgent, Non-Scheduled - Primary focus is to correctly navigate low acuity patients away from urgent resource utilization.	\$198.25	\$328.75
Both Non-Urgent, Non- Scheduled AND Re-Admission (Follow-Up).	\$176.82	\$351.17

1,546 Estimated Number of EMS Transports Prevented.

1,618 Estimated Number of ED Visits Prevented.

1,217 Number of 911/PSAP Calls Diverted to MIH/CP Program.